

(4546) Acre Court

TSM Survey Court Report 2024

Prepared by: Acuity Research & Practice



86% Overall Satisfaction

Acuity was commissioned to undertake, independent satisfaction surveys of all Housing 21's residents, including retirement living and extra care, to collect data on their opinions of, and attitudes towards, their landlord and the services provided.

A survey questionnaire was sent to all residents. The survey was primarily conducted by post, but residents were also given the opportunity to complete the questionnaire online if they wished.

TSM Key Metrics

Housing(2)

Keeping Properties in Good Repair

Respectful & Helpful Engagement

Approach to

ASB

Well Maintained Home	90%	Listens and Acts	93%
Safe Home	93%	Kept Informed	100%
Repairs Last 12 Months	100%	Fairly and with Respect	93%
Time Taken Repairs	100%	Complaints Handling	100%

Responsible Neighbourhood Management

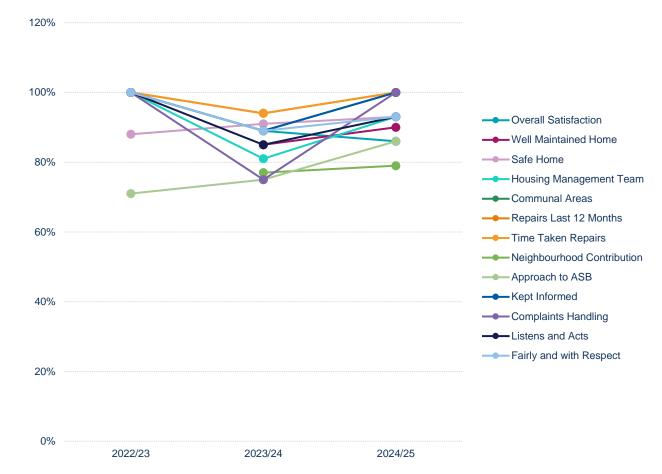


86%

Over Time



This trend line shows how satisfaction has fluctuated over the previous surveys for this specific Court.



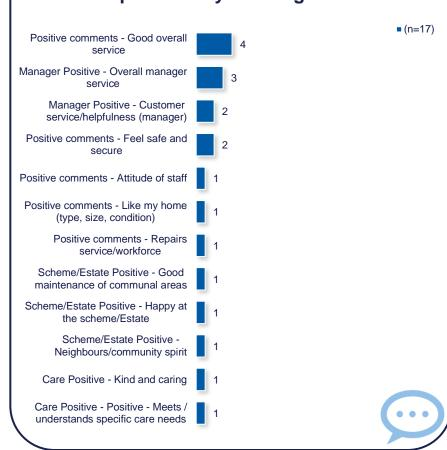
Year-on-Year Change – Acre Court



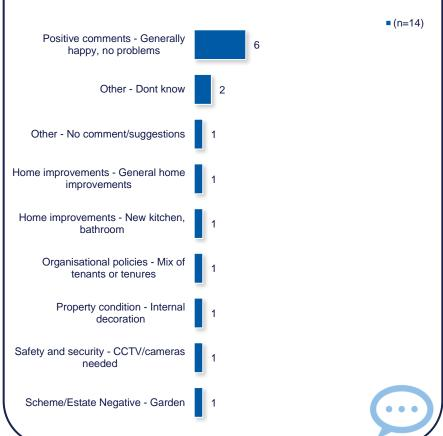
Housing 21 undertook a TSM-based survey of its residents in 2023/24. The table to the right compares these past results from this specifc court, with those for 2024/25. Any increases are green coloured, while decreases are pink.

	2023/24	2024/25
Overall Satisfaction	89%	86% (-3)
Well Maintained Home	85%	90% (+4)
Safe Home	91%	93% (+2)
Housing Management Team	81%	93% (+12)
Communal Areas	89%	100% (+11)
Repairs Last 12 Months	94%	100% (+6)
Time Taken Repairs	94%	100% (+6)
Neighbourhood Contribution	77%	79% (+1)
Approach to ASB	75%	86% (+11)
Kept Informed	89%	100% (+11)
Complaints Handling	75% *	100% (+25) *
Listens and Acts	85%	93% (+8)
Fairly and with Respect	89%	93% (+4)

What one thing do you like about the services provided by Housing 21?



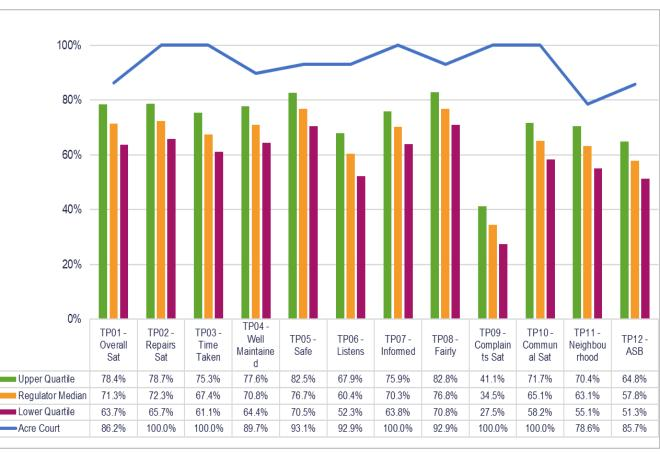
What one thing could Housing 21 do better to improve its services?



Benchmarking – RSH 2023/24 (LCRA)

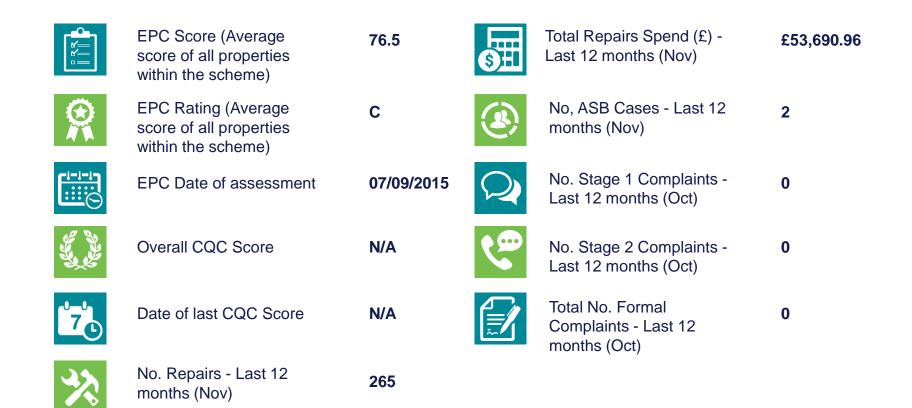


It is possible to compare the results from this scheme with the results from the Regulator of Social Housing (RSH) data for LCRA properties for 2023/24. Shown here are the quartile positions of all those working who have published their data and is therefore comparable with this Housing 21 scheme.



Scheme Performance





TSM Summary of Approach



A.	A summary of achieved sample size (number of responses)	29
В.	Timing of survey	April 2024 to November 2024
C.	Collection method(s)	Online, Postal, Telephone
D.	Sample method	Census
E.	Summary of the assessment of representativeness of the sample against the relevant tenant population	N/A
F	Details of any weighting applied to generate the reported perception measures	No weighting applied
G.	Role of any named external contractor(s) in collecting, generating, or validating the reported perception measures	Acuity Research & Practice Ltd
H.	The number of tenant households within the relevant population that have not been included in the sample frame due to exceptional circumstances	0
I.	Reasons for any failure to meet the required sample size requirements	N/A
J.	Type and amount of any incentives offered to tenants to encourage survey completion	10 x £50 shopping vouchers
K.	Any other methodological issues likely to have a material impact on the tenant perception measures reported	None



This research project was carried out to conform with ISO20252:2019 and the MRS Code of Conduct.

For further information on this report please contact:

Denise Raine: denise.raine@arap.co.uk

Acuity

Tel: 01273 287114

Email: acuity@arap.co.uk

Address: PO Box 395, Umberleigh, EX32 2HL







