

(4002) Alan Hilton Court

TSM Survey
Court Report 2024

Prepared by: Acuity Research & Practice



## 89% **Overall Satisfaction**

Acuity was commissioned to undertake, independent satisfaction surveys of all Housing 21's residents, including retirement living and extra care, to collect data on their opinions of, and attitudes towards, their landlord and the services

A survey questionnaire was sent to all residents. The survey was primarily conducted by post, but residents were also given the opportunity to complete the questionnaire online if they wished.

### **TSM Key Metrics**

## Housing (21)

#### **Keeping Properties in Good Repair**

#### Respectful & Helpful Engagement

Well Maintained Home	89%	Listens and Acts	67%
Safe Home	94%	Kept Informed	84%
Repairs Last 12 Months	88%	Fairly and with Respect	95%
Time Taken Repairs	88%	Complaints Handling	-

#### **Responsible Neighbourhood Management**



provided.

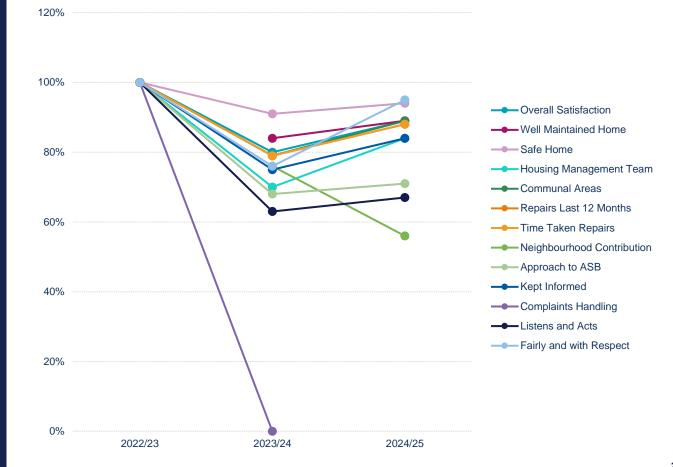
71%

Approach to

**ASB** 

#### **Over Time**

This trend line shows how satisfaction has fluctuated over the previous surveys for this specific Court.



## **Year-on-Year Change – Alan Hilton Court**



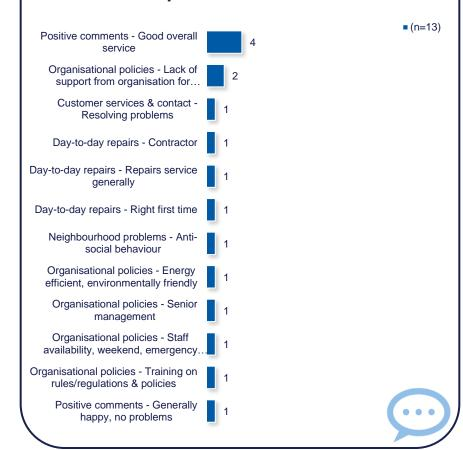
Housing 21 undertook a TSM-based survey of its residents in 2023/24. The table to the right compares these past results from this specifc court, with those for 2024/25. Any increases are green coloured, while decreases are pink.

	2023/24	2024/25
Overall Satisfaction	80%	89% (+9)
Well Maintained Home	84%	89% (+5)
Safe Home	91%	94% (+3)
Housing Management Team	70%	84% (+15)
Communal Areas	79%	89% (+10)
Repairs Last 12 Months	79%	88% (+9) *
Time Taken Repairs	79%	88% (+9) *
Neighbourhood Contribution	76%	56% (-20)
Approach to ASB	68%	71% (+2)
Kept Informed	75%	84% (+9)
Complaints Handling	0% *	- (-) *
Listens and Acts	63%	67% (+4)
Fairly and with Respect	76%	95% (+19)

## What one thing do you like about the services provided by Housing 21?



# What one thing could Housing 21 do better to improve its services?



## Benchmarking – RSH 2023/24 (LCRA)

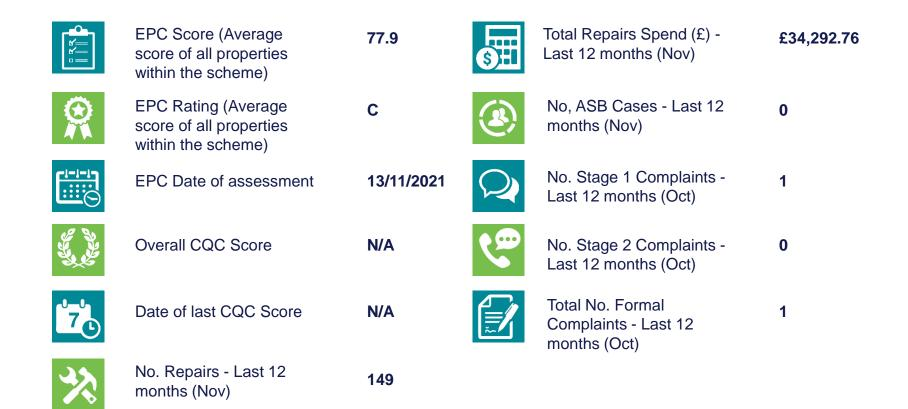


It is possible to compare the results from this scheme with the results from the Regulator of Social Housing (RSH) data for LCRA properties for 2023/24. Shown here are the quartile positions of all those working who have published their data and is therefore comparable with this Housing 21 scheme.



### **Scheme Performance**





## **TSM Summary of Approach**



A.	A summary of achieved sample size (number of responses)	19
В.	Timing of survey	April 2024 to November 2024
C.	Collection method(s)	Online, Postal, Telephone
D.	Sample method	Census
E.	Summary of the assessment of representativeness of the sample against the relevant tenant population	N/A
F	Details of any weighting applied to generate the reported perception measures	No weighting applied
G.	Role of any named external contractor(s) in collecting, generating, or validating the reported perception measures	Acuity Research & Practice Ltd
H.	The number of tenant households within the relevant population that have not been included in the sample frame due to exceptional circumstances	0
I.	Reasons for any failure to meet the required sample size requirements	N/A
J.	Type and amount of any incentives offered to tenants to encourage survey completion	10 x £50 shopping vouchers
K.	Any other methodological issues likely to have a material impact on the tenant perception measures reported	None



This research project was carried out to conform with ISO20252:2019 and the MRS Code of Conduct.

For further information on this report please contact:

Denise Raine: denise.raine@arap.co.uk

Acuity

Tel: 01273 287114

Email: acuity@arap.co.uk

Address: PO Box 395, Umberleigh, EX32 2HL







