

(2420) Prospect Place

TSM Survey Court Report 2024

Prepared by: Acuity Research & Practice



Acuity was commissioned to undertake, independent satisfaction surveys of all Housing 21's residents, including retirement living and extra care, to collect data on their opinions of, and attitudes towards, their landlord and the services provided.

A survey questionnaire was sent to all residents. The survey was primarily conducted by post, but residents were also given the opportunity to complete the questionnaire online if they wished.

TSM Key Metrics

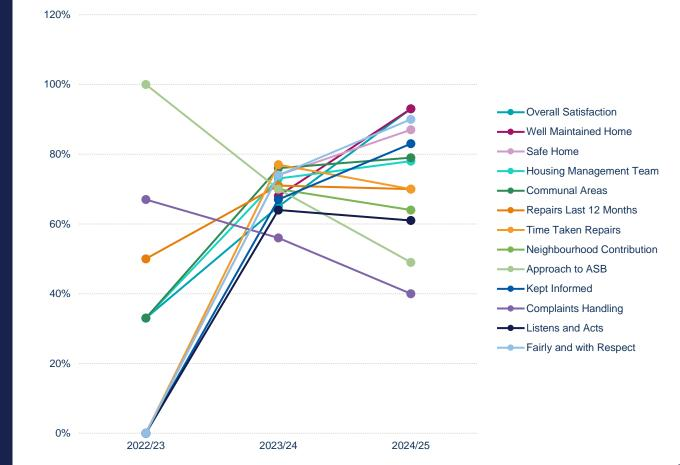
Keeping Properties in Good Repair		Respectful & Helpful Engagement				
Well Maintained Home	93%	- Contracts Listens and Acts	61%			
Safe Home	87%	<i>i</i> Kept Informed	83%			
Repairs Last 12 Months	70%	Fairly and with Respect	90%			
Time Taken Repairs	70%	Complaints Handling	40%			
Responsible Neighbourhood Management						
Communal Areas 79% Neighbourhood Contribution 64% Approach to ASB 49%						

Housing⁽²⁾

This trend line shows how satisfaction has fluctuated over the previous surveys for this specific Court.

Over Time





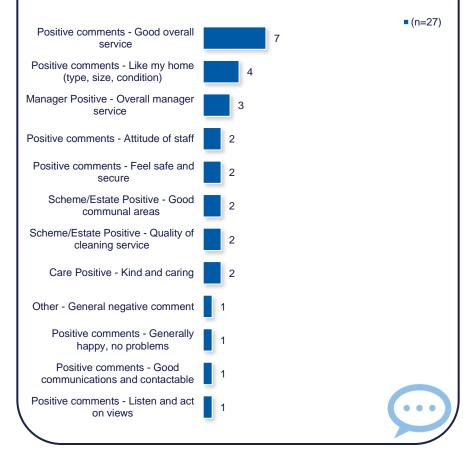
Year-on-Year Change – Prospect Place



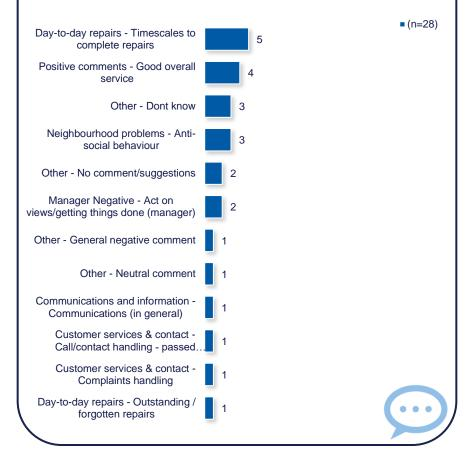
Housing 21 undertook a TSM-based survey of its residents in 2023/24. The table to the right compares these past results from this specifc court, with those for 2024/25. Any increases are green coloured, while decreases are pink.

	2023/24	2024/25
Overall Satisfaction	65%	93% (+27)
Well Maintained Home	68%	93% (+25)
Safe Home	74%	87% (+13)
Housing Management Team	73%	78% (+5)
Communal Areas	76%	79% (+3)
Repairs Last 12 Months	71%	70% (-1)
Time Taken Repairs	77%	70% (-7)
Neighbourhood Contribution	70%	64% (-6)
Approach to ASB	70%	49% (-21)
Kept Informed	67%	83% (+16)
Complaints Handling	56% *	40% (-16)
Listens and Acts	64%	61% (-3)
Fairly and with Respect	74%	90% (+16)

What one thing do you like about the services provided by Housing 21?



What one thing could Housing 21 do better to improve its services?



Benchmarking – RSH 2023/24 (LCRA)



It is possible to compare the results from this scheme with the results from the Regulator of Social Housing (RSH) data for LCRA properties for 2023/24. Shown here are the quartile positions of all those working who have published their data and is therefore comparable with this Housing 21 scheme.



Scheme Performance

Housing

£131,595.47

6



EPC Score (Average score of all properties within the scheme)



-1-1-1-

EPC Rating (Average score of all properties within the scheme)

EPC Date of assessment

08/07/2021



Total Repairs Spend (£) -Last 12 months (Nov)



No, ASB Cases - Last 12 months (Nov)



No. Stage 1 Complaints - 1 Last 12 months (Oct)







81.5

В



Date of last CQC Score

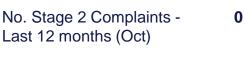
N/A



No. Repairs - Last 12 months (Nov)

299







Total No. Formal1Complaints - Last 121months (Oct)1

TSM Summary of Approach



A.	A summary of achieved sample size (number of responses)	42
B.	Timing of survey	April 2024 to November 2024
C.	Collection method(s)	Online, Postal, Telephone
D.	Sample method	Census
E.	Summary of the assessment of representativeness of the sample against the relevant tenant population	N/A
F	Details of any weighting applied to generate the reported perception measures	No weighting applied
G.	Role of any named external contractor(s) in collecting, generating, or validating the reported perception measures	Acuity Research & Practice Ltd
Н.	The number of tenant households within the relevant population that have not been included in the sample frame due to exceptional circumstances	0
I.	Reasons for any failure to meet the required sample size requirements	N/A
J.	Type and amount of any incentives offered to tenants to encourage survey completion	$10 \text{ x} \pounds 50$ shopping vouchers
K.	Any other methodological issues likely to have a material impact on the tenant perception measures reported	None



This research project was carried out to conform with ISO20252:2019 and the MRS Code of Conduct.

For further information on this report please contact: **Denise Raine:** denise.raine@arap.co.uk

Acuity Tel: 01273 287114 Email: acuity@arap.co.uk Address: PO Box 395, Umberleigh, EX32 2HL

